

Communities of Practice for OVC HT Grantees Data Driven Outreach

November 15, 2022 2:00 – 3:30 p.m. (eastern time)

Facilitators:

Marissa Castellanos, BEI Program Director, Catholic Charities of Louisville Aubrey Lloyd, Program Director, OVC Human Trafficking Collective (HTC)

This session will be recorded and will begin shortly.

As with all technology, we may experience a momentary lapse in the session. In the event of a problem, please be patient and remain on the line. If the problem persists, please contact <u>jadams@ovcttac.org</u> for technical assistance.





Today's Facilitators



Marissa Castellanos

Bakhita Empowerment Initiative Program Director,
Catholic Charities of Louisville



Aubrey Lloyd

Project Director,

OVC Human Trafficking Collective (HTC)







Jamboard Activity





Objectives

Throughout this call, participants are encouraged to discuss—


- Approaches to using data for outreach initiatives
- Utilizing program-specific data
- Effective ways to use data in storytelling





Data use for Outreach





Why do we want or need to use data in outreach efforts?

What data would be most effective to utilize?





External Data



Consider sources of public facing data



Develop a process to gather and analyze data



Use data to inform outreach planning



Design and implement outreach



Evaluate outreach efforts and impact of data use



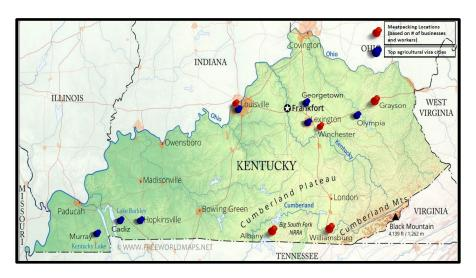


Data-Driven Labor Trafficking Outreach: Kentucky

Agriculture



Meatpacking



Poultry







Public-Facing External Data Sources

Consider intersecting issues

Databases of raw numbers

Reports inclusive of your service area





Program-Specific Data

- Collect and store data
- Analyze available data
- Strategize around purpose and impact
- Develop resources using data



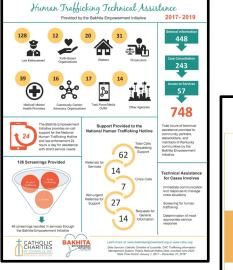


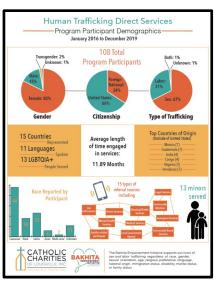
Telling the Stories of Our Work

Images




Infographics





Reports









Jamboard Activity





Support for Developing Internal Data Resources

- Who could support you in this work?
 - Data collection and analysis
 - Developing resources
 - Utilizing the data in outreach and awareness efforts
- How could YOU utilize these resources?
 - Create resources using data with this purpose in mind
 - May be useful in other (unanticipated) ways as well





Resources

- Catholic Charities of Louisville, Bakhita Empowerment Initiative website, Data and Resource Examples, www.cclou.org
- New Frameworks
- Public Databases and Reports
- 5 Questions for Better Data Storytelling
- The Ultimate Guide-Data Visualization vs. Data Storytelling
- Ron Crouch-Data and Storytelling





Thank you! Please take a moment to fill out an evaluation for this webinar.



Scan the QR code with your phone to open the survey.

OR

Use the link provided in the chat